### SKID STEER AND COMPACT TRACK LOADERS






#### OPERATING WEIGHT 3121-4906kg

OVERALL HEIGHT 1.98 – 2.10m

#### GROSS ENGINE POWER 56-74 hp / 42-55kW

# **COMFORTABLY BETTER CONTROL**

With side-door entry, the largest cabs on the market, electric and adjustable joystick controls, our skid steers and compact track loaders enable maximum productivity.







#### **INDUSTRY-LEADING**



OPERATOR ENVIRONMENT Our large-platform machine cab is 33% larger than the competition and 46% on small machines.

# **COMFORTABLY BETTER VISIBILITY**

The low boom profile on Hi-Viz models allows excellent visibility to both sides of the machine and the quick hitch, plus enhanced visibility to the tracks or wheels.










#### **ALL-ROUND VISIBILITY**

### JCB's Powerboom<sup>™</sup> loader arm gives operators 60% better visibility than conventional twin-arm machines.

# **COMFORTABLY BETTER SAFETY**

With a wide-opening side door for safe entry and exit, JCB machine operators no longer need to climb over large attachments or under an unsupported boom.







#### **SAFER BY DESIGN**




The optional electric quick hitch is fitted with a single-point lock-and-unlock flag for optimal visibility, to ensure that the attachment is safely locked and unlocked.

# **COMFORTABLY BETTER POWER**

With plenty of power and versatile features, JCB sets new standards for efficiency and productivity in skid steer and compact track loaders.











Vertical lift provides optimum lift capacity at maximum height and reach, for easier load and carry jobs.

# **COMFORTABLY BETTER PERFORMANCE**

JCB skid steers and compact track loaders are built tough to handle the demands of any application and any condition.







#### **BUILT TO LAST**



The unique JCB Powerboom<sup>™</sup> has 20% more steel than conventional twin-arm skid steer designs.

### **SKID STEER AND COMPACT TRACK LOADERS**



### SPECIFICATION

MODEL	155	270	<b>270T</b>
SAE operating weight (no counterweight) kg	3121	3852	4906
Loader lift capacity kgf with bucket	1914	2747	2634
Dump height m	2.26	2.30	2.38



#### **STANDARD FEATURES**

- Seat mounted joysticks
- ISO H pattern change over
- Emergency boom lower valve
- Mechanical quick hitch
- Foot and hand throttle
- Worklights: 2 front 2 rear

- Creep speed
- Seven way joysticks
- LiveLink
- Battery isolator
- Touch screen
- Reverse camera



# **COMFORTABLY BETTER**

### FIND OUT MORE

# **REQUEST A QUOTE**



30421 / en-GB / Issue I

©2023 J C Bamford Excavators Ltd.